

Daily Derivatives & Market Report

CONTENTS					
Page No.	Particulars				
2	Market Summary				
3	Nifty Futures – Derivatives Snap				
4	Bank Nifty Futures – Derivatives Snap				
5	Activity in Nifty Options				
6	What do Nifty Technical suggest				
7	Derivative Analysis				
8	Disclaimer				

Index Trend Analysis

Pivot(Daily)	Close	R2	R1	Pivot	S1	S2	Daily	Weekly	Monthly
Nifty	9605	9687	9646	9597	9556	9507	Buy	Buy	Buy
Sensex	31109	31409	31259	31065	30915	30720	Buy	Buy	Buy
Nifty Futures	9606	9693	9649	9596	9553	9500	Buy	Buy	Buy
Bank Nifty	23183	23585	23384	23263	23061	22940	Sell	Buy	Buy
CNX IT	10568	10722	10645	10556	10479	10390	Sell	Buy	Buy



Market Summary

Domestic Indices	Close	Points	% Chg
SENSEX	31109.2	81.07	0.26
NIFTY	9604.9	9.80	0.10
MIDCAP	14369.9	-150.0	-1.03
SMLCAP	14855.1	-231.1	-1.53
BSEFMC	10170.6	154.7	1.55
AUTO	23881.5	70.87	0.30
POWER	2213.4	-25.77	-1.15
REALTY	1890.6	-86.76	-4.39
BSE IT	10266.9	-132.1	-1.27
BANKEX	26246.5	-248.7	-0.94
OILGAS	14134.0	-67.35	-0.47
METAL	11381.1	-32.33	-0.28

Currency Futures	Close	Pre. Pts	% Chg
28-June-16 EUR-INR	72.49	72.63	-0.19
28-June-16 USD-INR	64.75	64.69	0.09
28-June-16 GBP-INR	83.24	83.25	-0.01
28-June-16 JPY-INR	58.20	58.07	-0.30

Advance/ Decline	Adv	Dec	Un Ch.
NSE	460	1219	96
BSE	860	1798	193

FII/DII Capital Mkt*	Buy	Sell	Net
FII	3899	4609	(710)
DII	3432	3141	291

*NOTE: - FII AND DII data figure is provisional

Market Commentary

Indian equity indices carried forward their northbound journey for yet another session on Monday, and ended at fresh closing highs, while the midcap and smallcap indices snapped two-session long rally to finish lower. Most of the investors remained on the sidelines and refrained from any buying activity, keeping a close tab on the arrival of monsoon rains, which is expected to hit the southern Kerala coast by the end of the month. The June-September southwest monsoon is critical for the country's agriculture because a considerable part of the country's farmland is dependent on the rains for irrigation. On the macro front, the government will announce data on Q4 March 2017 gross domestic product (GDP) on May 31, 2017.

On the global front, Asian markets ended mostly lower on Monday, after opinion polls showed a shrinking lead for British Prime Minister Theresa May in upcoming elections and North Korea test-fired another short-range ballistic missile early Monday. Investor sentiment was also dampened after leaders of the G7 group of rich nations failed to make progress on narrowing differences on climate change. Trading volumes remained thin across the region amid holidays in China, Britain and the United States. Meanwhile, European markets were trading mixed in early trade, as investors waited for key US economic indicators out this week, including employment data, to provide clues on how soon US interest rates might rise.

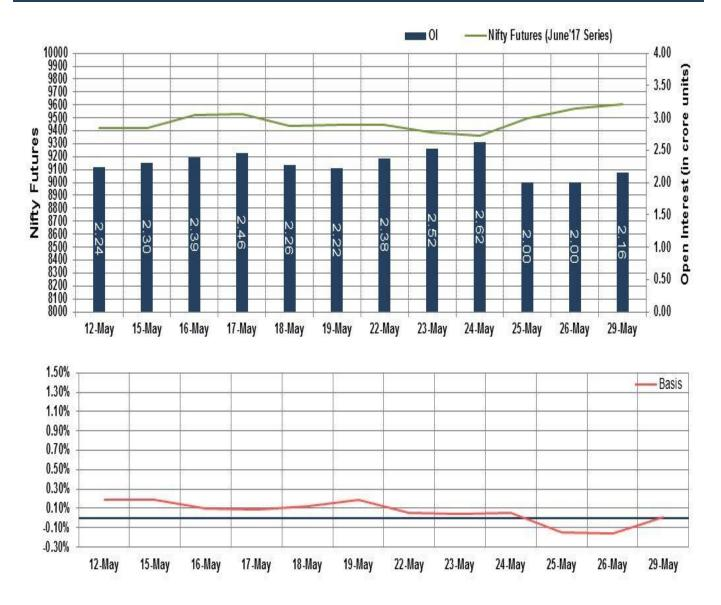
Market Turnover & FII Derivative Data

Market TO	Current	Previous	Net%
BSE CASH	3827	3836	(0)
NSE CASH	26025	26557	(2)
NSE FO	426243	360975	18

FII Derivatives	Buy	Sell	Net
Ind. Futures	2994	1786	1208
Ind. Options	53717	52685	1032
Stk. Futures	8837	9136	(299)
Stk. Options	6232	6190	42

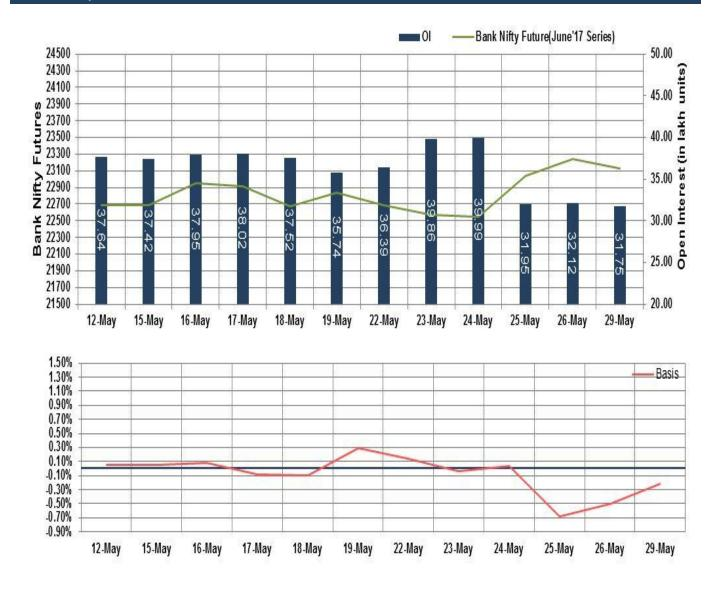


Nifty Futures



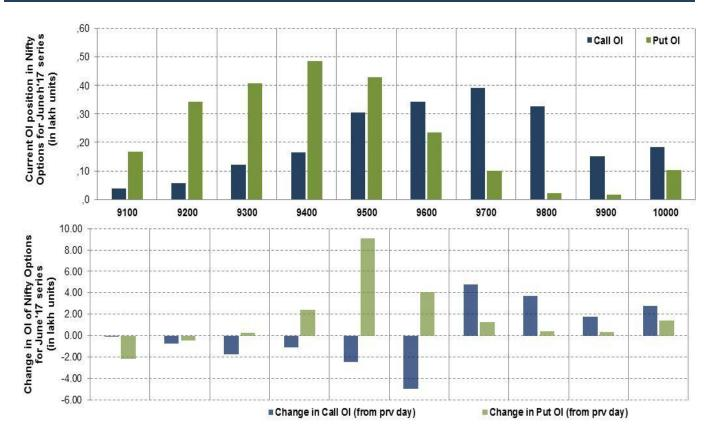


Bank Nifty Futures





Nifty Options

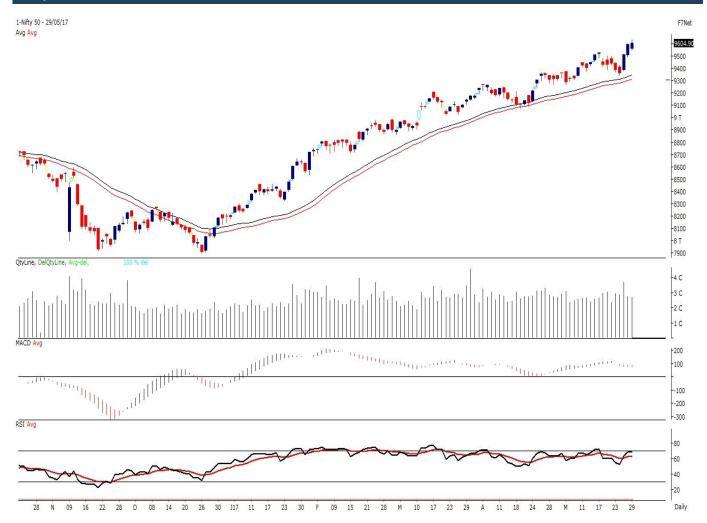


Note – Change in OI of Nifty Options refers to change from previous trading day Source-NSE, SIHL Derivatives Research (Institutional Equities)

- → Among Nifty calls 9,700 SP from the May month expiry was the most active call with an addition of 0.48 million in open interest.
- → Among Nifty puts, 9,400 SP from the May month expiry was the most active put with an addition of 0.24 million open interests.
- → The maximum OI outstanding for Calls was at 9,700 SP (3.91mn) and that for Puts was at 9,400 SP (4.84mn).



Nifty Technical & Indices Levels



Nifty Cash prices have settled at 9604.9 up by 0.10% from its previous close. On the upper side it has resistance of 9650 and 9650 levels, while lower side it has support of 9550 and 9500 levels. Intraday traders should be cautious and take position accordingly.



Fresh Longs↑Open Interest↑Pr					
Script	Prev. OI	Cur. OI	% Chg. Ol	LTP	Price % Chg
NATIONALUM	2,384,000	4,064,000	70.47	68.95	0.29
ESCORTS	1,417,900	1,866,700	31.65	675.35	4.58
TORNTPHARM	197,600	239,200	21.05	1218.55	0.58
PCJEWELLER	1,108,500	1,297,500	17.05	513.05	13.37
Short-Covering + Open Interest	Price				
Script	Prev. OI	Cur. OI	% Chg. Ol	LTP	Price % Chg
BHARATFORG	3,010,200	2,883,600	-4.21	1138.40	0.11
RELIANCE	16,883,500	16,055,500	-4.90	1353.50	1.11
CADILAHC	2,588,800	2,459,200	-5.01	457.95	2.88
NIITTECH	654,000	616,500	-5.73	516.35	2.68
Fresh Shorts↑Open Interest↓ P	rice				
Script	Prev. OI	Cur. OI	% Chg. Ol	LTP	Price % Chg
SUNPHARMA	27,526,800	36,055,600	30.98	505.55	-11.54
RAMCOCEM	64,000	80,800	26.25	684.20	-0.23
JUBLFOOD	1,750,500	2,138,500	22.17	938.75	-5.11
DLF	32,275,000	39,185,000	21.41	176.95	-9.44
Long Unwinding + Open Interest	↓ Price				
Script	Prev. OI	Cur. OI	% Chg. Ol	LTP	Price % Chg
PAGEIND	23,700	22,650	-4.43	14341.75	-0.94
NBCC	3,288,000	3,138,000	-4.56	195.35	-0.23
L&TFH	17,739,000	16,825,500	-5.15	127.55	-3.08
AJANTPHARM	424,800	383,600	-9.70	1530.60	-4.52



Disclaimer:

The Information provided by SMS or in newsletter or in any document has been prepared by Shah Investor's Home Ltd (SIHL). The Information provided by SMS or in newsletter does not constitute an offer or solicitation for the purchase or sale of any financial instrument or as an official confirmation of any transaction. The information contained herein is from publicly available data or other sources believed to be reliable, but we do not represent that it is accurate or complete and it should not be relied on as such. SIHL or any of its affiliates/ group companies shall not be in any way responsible for any loss or damage that may arise to any person from any inadvertent error in the information contained in this report or SMS. This Information provided by SMS, reports or in newsletter is provided for assistance only and is not intended to be and must not alone be taken as the basis for an investment decision. The user assumes the entire risk of any use made of this information. Each recipient of this Information provided by SMS, report or in newsletter should make such investigation as it deems necessary to arrive at an independent evaluation of an investment in the securities of companies referred to in this information provided by SMS, report or in newsletter should make such investigation as it deems necessary to arrive at an independent evaluation of an involved), and should consult his own advisors to determine the merits and risks of such investment. The investment discussed or views expressed may not be suitable for all investors. This information is strictly confidential and is being furnished to you solely for your information.

The information should not be reproduced or redistributed or passed on directly or indirectly in any form to any other person or published, copied, in whole or in part, for any purpose. The information provided by report or SMS is not directed or intended for distribution to, or use by, any person or entity who is a citizen or resident of or located in any locality, state, country or other jurisdiction, where such distribution, publication, availability or use would be contrary to law, regulation or which would subject SIHL and affiliates/ group companies to any registration or licensing requirements within such jurisdiction. The distribution provided by SMS or in newsletter in certain jurisdictions may be restricted by law, and persons in whose possession this Information provided by SMS, report or in newsletter is as of the date of the issue date of report or the date on which SMS provided and there can be no assurance that future results or events will be consistent with this information. This information is subject to change without any prior notice. SIHL reserves the right to make modifications and alterations to this statement as may be required from time to time. However, SIHL is under no obligation to update or keep the information current.

Nevertheless, SIHL is committed to providing independent and transparent recommendation to its client and would be happy to provide any information in response to specific client queries. Neither SIHL nor any of its affiliates, group companies, directors, employees, agents or representatives shall be liable for any damages whether direct, indirect, special or consequential including lost revenue or lost profits that may arise from or in connection with the use of the information. Past performance is not necessarily a guide to future performance. The disclosures of interest statements incorporated in the Information provided by SMS, report or in newsletter are provided solely to enhance the transparency and should not be treated as endorsement of the views expressed in the report. The analyst for this report certifies that all of the views expressed in this report accurately reflect his or her personal views about the subject company or companies and its or their securities, and no part of his or her compensation was, is or will be, directly or indirectly related to specific recommendations or views expressed in this report.

About Us:

Shah Investor's Home Ltd (SIHL) is an ISO 9001:2008 Certified financial Services Company established in 1994 at Ahmadabad, Gujarat. Customer satisfaction is guaranteed through our diversified product portfolio, professional management and customer first attitude. SIHL was the first broking house in Gujarat with membership in National Securities Depository Ltd (NSDL) and was the first broking name providing services in NSE F&O in Ahmedabad. Today, SIHL ranks among the top most players in Gujarat in retail stock broking area with 45 branches, 350 franchisee across India and providing service to more than 1,25,000 clients.